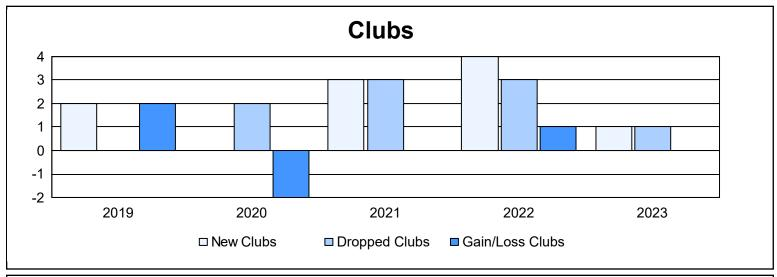
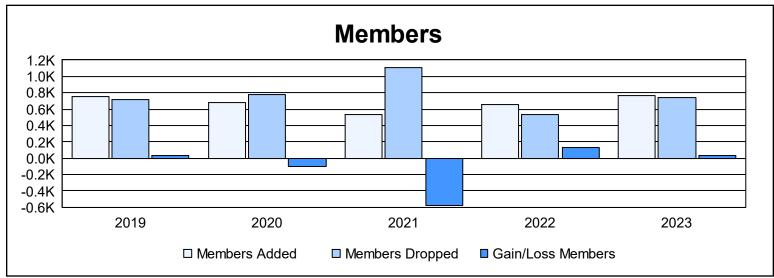
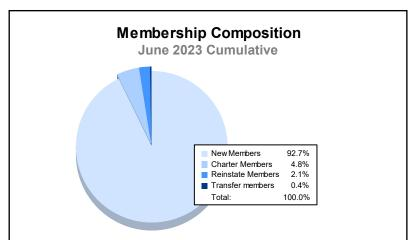
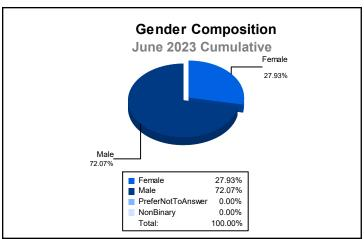
District 355 C As of June 2023 Cumulative

Year	New Clubs	Dropped Clubs	Gain/ Loss Clubs	New Members	Charter Members	Reinstate Members	Transfer Members	Total Member Added	Total Members Dropped	Gain/ Loss Members
2018-2019	2	0	2	660	79	10	3	752	716	36
2019-2020	0	2	-2	644	16	17	8	685	784	-99
2020-2021	3	3	0	412	87	25	4	528	1,102	-574
2021-2022	4	3	1	500	133	16	7	656	529	127
2022-2023	1	1	0	712	37	16	3	768	737	31
Average	2	2	0	586	70	17	5	678	774	-96









MBR0065 Page 2 of 2 5/10/2024 0:28:02PM